

Multi-Margin Loss: Proposal and Application in Recommender Systems

Makbule Gulcin Ozsoy
London, UK
makbulegulcin@gmail.com

ABSTRACT

Recommender systems guide users through vast amounts of information by suggesting items based on their predicted preferences. Collaborative filtering-based deep learning techniques have regained popularity due to their straightforward nature, relying only on user-item interactions. Typically, these systems consist of three main components: an interaction module, a loss function, and a negative sampling strategy. Initially, researchers focused on enhancing performance by developing complex interaction modules. However, there has been a recent shift toward refining loss functions and negative sampling strategies. This shift has led to an increased interest in contrastive learning, which pulls similar pairs closer while pushing dissimilar ones apart. Contrastive learning involves key practices such as heavy data augmentation, large batch sizes, and hard-negative sampling, but these also bring challenges like high memory demands and under-utilization of some negative samples. The proposed Multi-Margin Loss (MML) addresses these challenges by introducing multiple margins and varying weights for negative samples. This allows MML to efficiently utilize not only the hardest negatives but also other non-trivial negatives, offering a simpler yet effective loss function that outperforms more complex methods, especially when resources are limited. Experiments on two well-known datasets demonstrated that MML achieved up to a 20% performance improvement compared to a baseline contrastive loss function when fewer number of negative samples are used.

CCS CONCEPTS

• Information systems → Recommender systems; • Computing methodologies → Neural networks.

KEYWORDS

Recommender systems, Loss function

ACM Reference Format:

Makbule Gulcin Ozsoy. 2024. Multi-Margin Loss: Proposal and Application in Recommender Systems. In *Proceedings of Make sure to enter the correct conference title from your rights confirmation email (Conference acronym 'XX)*. ACM, New York, NY, USA, 9 pages. <https://doi.org/XXXXXXX.XXXXXXX>

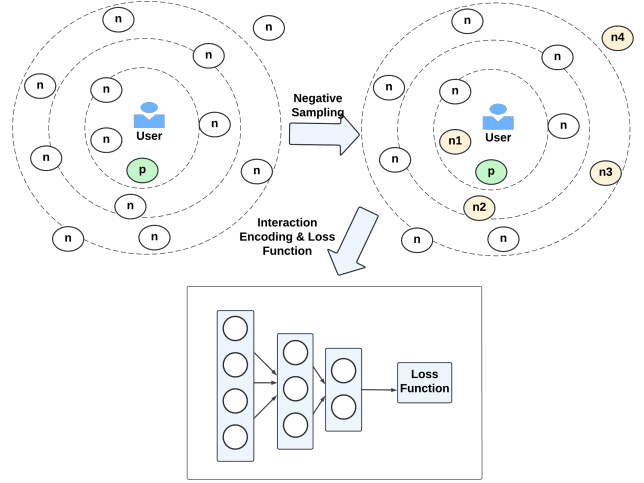


Figure 1: Three major components for a deep-learning based CF model: (i) interaction module/encoder, (ii) loss function and (iii) negative sampling strategy.

Given a representation space, user interacts with an item (e.g., purchases a product), shown with p , and from the remaining negative items n , four negatives, $n_1 - n_4$, are sampled. Then, the sampled negative items, positive item and user representations are used by the interaction encoding and loss function modules for the computations.

1 INTRODUCTION

Numerous web applications, such as YouTube, Netflix, Amazon, Spotify employ recommendation systems to assist users in navigating the overwhelming amount of content [32]. These systems suggest items, e.g., videos, products, and music tracks, by estimating user preferences [26, 39]. In the literature, recommender systems employ various approaches, from traditional methods like collaborative filtering, content-based filtering, matrix factorization [12, 21, 31, 49] to more recent deep learning [15, 27, 29, 40], reinforcement learning [36, 55], language models-based methods [8, 37]. Recently, collaborative filtering-based deep learning techniques gained its popularity

Permission to make digital or hard copies of all or part of this work for personal or classroom use is granted without fee provided that copies are not made or distributed for profit or commercial advantage and that copies bear this notice and the full citation on the first page. Copyrights for components of this work owned by others than the author(s) must be honored. Abstracting with credit is permitted. To copy otherwise, or republish, to post on servers or to redistribute to lists, requires prior specific permission and/or a fee. Request permissions from permissions@acm.org.
Conference acronym 'XX, June 03–05, 2024, Woodstock, NY

© 2024 Copyright held by the owner/author(s). Publication rights licensed to ACM.
ACM ISBN 978-1-4503-XXXX-X/18/06...\$15.00
<https://doi.org/XXXXXXX.XXXXXXX>

back, owing to its simplicity, efficacy and being dependent only on user-item interactions [24, 32]. These methods are composed of three major components: interaction module/encoder, loss function and negative sampling strategy [24]. The Figure 1 simplifies these steps: Given a representation space, user interacts with an item (e.g., purchases a product), shown with p , and from the remaining negative items n , four negatives, $n_1 - n_4$, are sampled. Then, the sampled negative items, positive item and user representations are used by the interaction encoding and loss function modules for the computations and making recommendations.

For many years, researchers focused on designing better and more complex interaction modules by utilizing various techniques such as multi-layer perceptrons [6, 15], auto-encoders [23], attention networks [3], transformers [37], graph neural networks [14, 30]. Even though these models showed better performance results, they became more and more complex. On the other hand, in industrial recommender systems, highly efficient models are preferred because of their practical applicability.

Recently, SimpleX [24] demonstrated that even a simple interaction encoding model could outperform more complex techniques by utilizing a better-designed loss function. This success has led many researchers in the recommender systems field to focus more on loss functions and negative sampling strategies in the last few years. Several recent studies analyze the impact of loss functions on recommendation performance [19, 32, 47]. Others [13, 18, 38, 42, 46, 52, 53] concentrate on developing new loss functions that address various challenges in recommender systems, such as popularity bias or robustness. These efforts have sparked a growing interest in contrastive learning in recommender systems domain.

The models using contrastive learning aim to learn representations by bringing similar pairs closer while separating dissimilar pairs. The learning process is highly relevant to the designed contrastive loss functions [43]. For an efficient contrastive learning system, three key components have been identified [45]: heavy data augmentation, large batch size and hard-negative sampling. While using larger batch sizes and more negative samples introduce more diverse and 'hard'-negative samples to the system, they require more memory as a side-effect. A common approach is to use a margin parameter to distinguish 'hard'-negatives from the rest. However, this approach sets only a single threshold, failing to fully utilize all available negative samples efficiently.

In this work, we hypothesise that using not only hardest negative instances but all non-trivial ones allow model to generalize more efficiently, even with smaller number of negative samples or batch sizes. Furthermore, assigning different weights to varying levels of "hardness" in negative instances—such as giving higher weight to the hardest negatives and relatively lower weights to easier ones—can enhance performance. For this purpose, we propose Multi-Margin Loss (MML), which is a simple yet efficient loss function, that uses multiple margins instead of a single margin and that assigns different weights to different levels of negative instances.

The main contributions of this work are summarized as follows:

- We propose the Multi-Margin Loss (MML) function, which introduces multiple margins and weights for negative instances. This structure allows us to consider not only the

hardest negatives but also other non-trivial ones, like 'semi-hard' and 'semi-easy' negatives. The ability to assign different weights enables tuning the importance assigned to each level of negative samples.

- We conducted experiments on two well-known and frequently used recommender system datasets and compared MML's performance to state-of-the-art loss functions.
- Our results show that (i) with a large negative sample size (e.g., 800 negatives), MML performs as well as state-of-the-art contrastive loss functions, and (ii) with smaller sample sizes (e.g., 10 or 100 negatives), MML achieves up to a 20% performance improvement over baseline contrastive loss functions.

The remaining of the paper is structured as follows: Section 2 gives background information on recommender systems, contrastive learning and loss functions. Section 3 presents the proposed Multi-Margin Loss (MML). Section 4 details the experimental setup and presents the evaluation results. Finally, Section 5 discussed the conclusion and future directions.

2 RELATED WORK

In this section, background information on recommender systems and collaborative filtering, overview of loss functions used in recommender systems and more details specifically on contrastive loss functions are presented.

2.1 Recommender Systems and Collaborative Filtering-based models

Recommender systems (RS) aims to estimate target users' preferences and recommend a selected set of items using the historical user-item interaction data. Recommender systems may employ various approaches, such as traditional collaborative filtering, content-based filtering, matrix factorization [12, 21, 31, 49] methods or more recent deep learning [15, 27, 29, 40], reinforcement learning [36, 55], language models-based [8, 37] methods. Recently, collaborative filtering-based deep learning techniques gained its popularity back, owing to its simplicity, efficacy and being dependent only on user-item interactions [24, 32]. Collaborative Filtering (CF) models use only user-item interaction history and do not rely on any other contextual information. These techniques are composed of three major components [24, 32]; presented in Figure 1:

- **Interaction encoding:** Interaction encoder aims to learn embedding of each user and item. It has been the primary focus in the field for many years. To improve it, various techniques such as vector embeddings [29, 40], multi-layer perceptrons [6, 15], auto-encoders [23], attention networks [3], transformers [37], graph neural networks [14, 30], reinforcement learning-based approaches [36, 55] have been employed. While these techniques demonstrated better performance, they became increasingly complex. In industrial recommender systems, however, efficient models are in higher demand due to their practical application [24].
- **Loss function:** The commonly used loss functions in recommender systems were Binary Cross-Entropy (BCE) loss [15], Bayesian Personalized Ranking (BPR) loss [34] or mean square error (MSE) loss [2]. In the other research domains,

such as computer vision, natural language processing, many other loss functions have been developed and applied, which utilise both positive and negative instances and contrastive learning approaches. Inspiring from their success, in the last few years more focus is given to the loss functions in recommender applications.

- **Negative sampling strategy:** Negative sampling aims sample subset of negative instances from a larger set [48]. In recommender systems, there are vast amount of negative or unobserved instances compared to positive ones. In order to improve training efficiency negative sampling techniques are applied. There are various negative sampling strategies, from random negative sampling (RNS) [7, 31], popularity-based negative sampling (PNS) [1, 22, 51] to hard negative sampling (hard NS) [33, 54], and GAN-based negative sampling (GAN-based NS)[17].

In the last few years many researchers in recommender systems focused more on loss functions. In Sections 2.2 and 2.3, more details on loss functions used in recommender systems, specifically contrastive loss functions are presented.

2.2 Overview of Loss Functions used in Recommender Systems

In general, there are three common types of loss functions in recommender systems:

- **Point-wise loss function** measures the distance between the predicted and the expected labels. Each instance is used independent from the other instances, i.e., either a positive or a negative instance is used at a time.
Example point-wise loss functions used in recommender systems are Binary Cross Entropy (BCE) loss [15], Mixed-centric (MCL) loss [10] and User Interest Boundary (UIB) loss [57].
- **Pair-wise loss function** checks a pair of items at a time and aims to decide the optimal ordering of the pair and compare it to the ground truth. Example pair-wise loss functions used in recommender systems are Bayesian Personalized Ranking (BPR) loss [34], Collaborative Metric Learning (CML) [16] and Symmetric Metric Learning (SML) [20].
- **Set-wise loss functions** are generalization of the pairwise loss functions [32]. Instead of a pair of positive and negative items, it considers multiple negative items for a single positive item. Example set-wise loss functions used in recommender systems are Cosine Contrastive Loss (CCL) [24], Sampled Softmax (SSM) loss [47], Bias-aware Contrastive (BC) loss [52].

Recently, SimpleX [24] demonstrated that well-designed loss function can enable a simple model to outperform more-complex techniques. This success has led to a growing interest in the design of loss functions for recommender systems. Some of the works have analyzed the impact of loss functions on recommendation performance [19, 32, 46, 47]. Some others [13, 18, 38, 42, 52, 53] have focused developing new loss functions to address various challenges, such as popularity bias. These investigations have highlighted contrastive learning as a significant trend that is gaining increasing attention.

2.3 Contrastive Learning

In the machine-learning literature, especially for unsupervised methods, contrastive learning drew increased attention due to their better performances [43]. The models using contrastive learning aim to learn representations by making similar pairs closer to each other while dissimilar one are separated. The learning process is highly relevant to the designed contrastive loss functions [43].

Scientific Notation. Given a set of users, U , and set of items, I , user-item interaction can be represented as $R \in \{0, 1\}^{|U| \times |I|}$. In this setting, $r_{ui} = 1$ and $r_{ui} = 0$ indicate positive and negative interactions, respectively. Note that negative interaction can have two meanings: (1) The item was shown to the user and the user did not prefer (not clicked/purchased/...) that item or (2) The item was not shown to the user at all. The items in positive interactions are named as positive instances: $I_u^+ = \{i \in I | r_{ui} = 1\}$ and, similarly, items in negative interactions are named as negative instances: $I_u^- = \{i \in I | r_{ui} = 0\}$.

In Collaborative Filtering, only user-item interactions are used as the input features. Various loss functions, indicated as f , are used in the literature for training. For the computations, they use predicted relevance $s(u, x)$, predicted distance $d(u, x)$ and actual label $l(u, x)$ of the user-item interactions. Some of the loss functions use margin m and weight w parameters.

Contrastive learning. : In this section, commonly used contrastive loss functions are summarized:

- **Contrastive loss [5]:** Contrastive loss is one of the earliest loss function defined for contrastive learning. Having pair of user u and item x representation (i.e., $x \in I^+$ or $x \in I^-$), the goal is to make representation of positive items closer and representation negative items further away from the user representation. The equation for contrastive loss can be written as follows:

$$L_{Contrastive} = \frac{1}{2} \sum_{x \in I} Y_x d(u, x)^2 + (1 - Y_x) \max(0, m - d(u, x))^2 \quad (1)$$

In the equation, Y_x indicates function which returns 1 if item is positive (i.e., $x \in I^+$) and 0 otherwise. Margin m defines a radius, which makes the model to pay attention to hard-negatives, which are negative instances which has the lowest distance (i.e., most similar) to the user representation. The idea is also presented in Figure 2a. In the figure, margin $m1$ is used for filtering negative samples. As the result, only $n1$, which is in the hard-negatives area, and positive item p are used for the computations.

One of the first application of contrastive loss in recommender systems belongs to SimpleX [24]. In their work, they have proposed Cosine Contrastive Loss (CCL), which utilizes a similar idea, but with a set of negative items and using cosine similarity instead of distance. The Eq.2 for CCL [24] can be written as follows:

$$L_{CCL} = \sum_{i \in I^+, N \subset I^-} 1 - s(u, i) + \frac{w}{N} \sum_{j \in N} \max(0, s(u, j) - m) \quad (2)$$

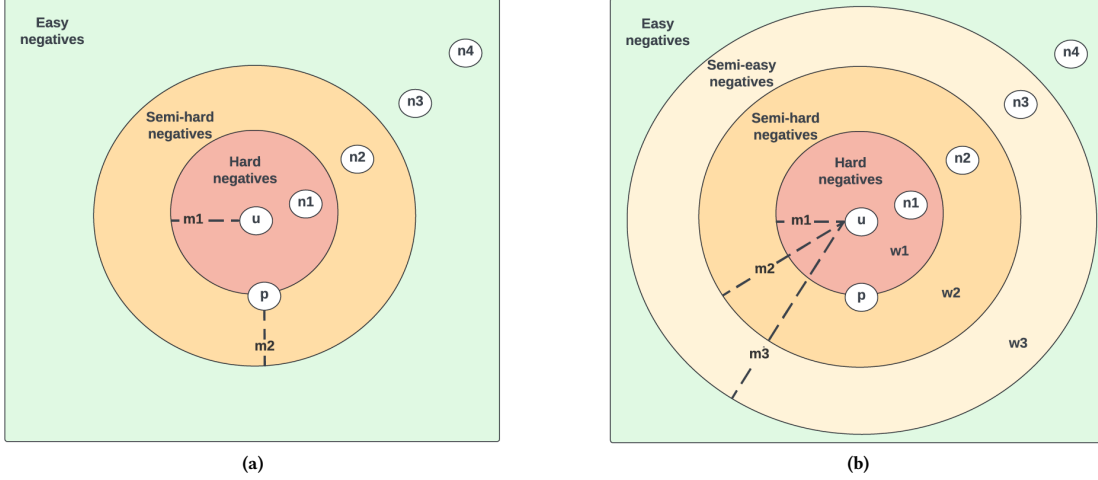


Figure 2: (a) Margin m defines a radius, which makes the model to pay attention to harder-negatives. In Contrastive Loss, Eq. 1, m_1 is used, where radius is defined relative to user representation. In Triplet Loss, Eq. 3, m_2 is used, where radius is defined relative to positive item. (b) Proposed Multi-Margin Loss (MML), Eq. 7, filters not only hardest-negatives but also other non-trivial negatives and assigns different weights for each level. It uses multiple margins, m_1, m_2, m_3 , and multiple weights, w_1, w_2, w_3 .

- **Triplet loss** [35]: Triplet loss is another commonly used contrastive learning loss function. It was proposed in the FaceNet [35] for a face recognition task. Having triplets of user u , positive item $i \in I_+$ and negative item $j \in I_-$, triplet loss aims to minimize distance between user and positive item and maximize the distance between user and negative item, at the same time [45]. The equation for triplet loss can be written as follows:

$$L_{Triplet} = \sum_{i \in I_+, j \in I_-} \max(0, d(u, i)^2 - d(u, j)^2 + m) \quad (3)$$

In the equation, margin m defines a radius relevant to distance of the positive item. As the result: (i) If the distance of negative item to the user is less than the distance of the positive item, i.e., $d(u, n) < d(u, p)$, then those items are the hardest ones and included in the computations. (ii) If the distance of negative item is between the distance of the positive item and summation of distance of positive item and margin, i.e., $d(u, p) < d(u, n) < d(u, p) + m$, then those items are the semi-hard negatives and also included in the computations. The idea is also presented in Figure 2a. In the figure, margin m_2 is used for filtering negative samples. As the result, n_1 and n_2 , which are in the radius of positive item p , are used for the computations.

- **InfoNCE loss** [28]: Noise Contrastive Estimation (NCE) [11] aims to distinguish the target data from noise. The InfoNCE loss uses this idea to rank the positive samples higher from a set of positive and negative samples. The equation for InfoNCE loss can be written as follows:

$$L_{InfoNCE} = - \sum_{i \in I_+} \log \frac{\exp(s(u, i))}{\exp(s(u, i)) + \sum_{j \in N} \exp(s(u, j))} \quad (4)$$

- **Bilateral SoftMax Loss** [46]: Bilateral SoftMax Loss (BSL) [46] is one of the latest loss functions proposed in recommender systems. It extends Softmax loss (SL) [47], which normalizes model predictions and optimizes the probability of positive instances versus negative ones. BSL applies the same techniques as in SL on both positive and negative instances. As the result, the model becomes more robust to noisy data. Its equation can be written as follows:

$$L_{BSL} = -\tau_1 \log \mathbb{E}_{i \sim P_+} \frac{\exp(s(u, i))}{\tau_1} + \tau_2 \log \mathbb{E}_{j \sim P_-} \frac{\exp(s(u, j))}{\tau_2} \quad (5)$$

In the equation, P indicates the distribution of instances, \mathbb{E} indicates expectation, τ values indicate temperatures of components.

3 PROPOSED LOSS FUNCTION

In this section, we introduce the Multi-Margin Loss (MML). We start by discussing the generalization of contrastive loss functions, then we explain the rationale behind the MML function. Finally, we provide a detailed description of the MML function itself.

3.1 Generalized Contrastive Loss

From the loss functions summarized in related work section, we can generalize the contrastive loss as follows:

$$L_{Contrastive}^{Generalized} = \sum_{i \in I^+, N \subset I^-} w_p f(u, i) + \frac{w_n}{N} \sum_{j \in N} \max(0, f(u, i, j, m)) \quad (6)$$

In the equation,

- A set-wise loss is used for generalization. Set-wise loss computes the loss over a positive instance and a set of N negative samples. If only a single negative item is used, it reduces to pair-wise loss.
- Distinct weights for positive and negative instances are used. Previously, weight for the positive instance, w_p , is set either to 1.0 as in Base Contrastive Loss, Eq.1 or in CCL, Eq.2, or to 0.0 as in Triplet Loss, Eq.3.
- A generic function $f(u, i, j, m)$ used for representing various combinations of margin m and positive and negative instances, $i \in I^+$ and $j \in I^-$, respectively.

$f(u, i, j, m)$ can be any function defined previously: For example, InfoNCE, Eq.4, do not use margin at all; $f(u, i, j, m) = s(u, j)$. While CCL, Eq.2, uses similarity between the user and the negative instance and margin; $f(u, i, j, m) = s(u, j) - m$, Base Contrastive Loss, Eq.1, uses distance function with margin; $f(u, i, j, m) = m - d(u, j)$. Triplet Loss, Eq.3, uses both positive and negative items with margin; $f(u, i, j, m) = d(u, i) - d(u, j) + m$, where margin is relative to the representation of the positive item; i.e., distance from the positive item, $d(u, i) - d(u, j)$ is used.

3.2 Motivation for Multi-Margin Loss

For an efficient contrastive learning system, Weng et al.[45] identifies three key components: (i) *Heavy Data Augmentation*: Data augmentation techniques creates noisy versions of positive instances and are critical for learning generalizable embedding features. (ii) *Large batch size*: In order to cover a diverse and challenging negative samples, it is necessary to have larger batch sizes. (iii) *Hard-negative mining*: Hard negatives are the instances which are similar to the anchor item, i.e., user for recommender systems, but which are negative, i.e., user did not like that item. One solution for this purpose could be using large batch size or more negative samples, which implicitly introduce more hard negative samples to the system. However, it suffer from the usage of higher amount of memory as a side-effect. Another, more efficient and commonly used solution is to use margin m for the computations. Using a margin m , it is possible to distinguish hard-negatives from the rest.

When examining the key components of contrastive learning, we recognized the importance of effectively utilizing negative samples while prioritizing the more challenging ones. We propose that using not just the most challenging instances but all non-trivial examples can lead to better model generalization, even with fewer negative samples or smaller batch sizes. Furthermore, we should be able to assign different weights based on the level of "hardness" of negative samples, giving higher weight to the hardest negatives and relatively lower weights to easier ones. To address these considerations, we propose the Multi-Margin Loss, which is detailed in Section 3.3.

Table 1: The statistics of the datasets

	Yelp	Gowalla
#Users	31,668	29,858
#Items	38,048	40,981
#Interactions	1,561,406	1,027,370
#Train	1,237,259	810,128
#Test	324,147	217,242
Density	0.00130	0.00084

3.3 Multi-Margin Loss

The proposed Multi-Margin Loss (MML) function introduces multiple margins and weights for negative instances. Having various margins allows us to consider not only hardest-negatives but also other non-trivial negatives; i.e., 'semi-hard'-negatives, 'semi-easy'-negatives. Utilization of weights allows us to tune the importance for each level of negatives.

In this work, we used a similar approach to CCL [24] and extended the generalized contrastive loss. Even though it is possible to extend any loss functions using multi-margins, for the experiments CCL loss [24] is used as the baseline and we extended the generalized contrastive loss. Overall MML equation can be written as follows:

$$L_{MML} = \sum_{i \in I^+, N \subset I^-} w_p (1 - s(u, i)) + \frac{1}{N} \sum_{j \in N} \sum_{k \in |M|} w_k \max(0, s(u, j) - m_k) \quad (7)$$

In the equation $|M|$ is the size of the margins defined. Each margin in M ; $m_k \in M$, is assigned with a different weight, w_k . Similar to CCL [24], (i) similarity is used for the computations: $f(u, i) = 1 - s(u, i)$ and $f(u, i, j, m_k) = s(u, j) - m_k$ and (ii) margins are set relative to the representation of the user. The idea of MML is also presented in Figure 2b. MML filters not only hardest-negatives but also other non-trivial negatives and assigns different weights for each level. In the figure, it uses multiple margins, $m1, m2, m3$, and multiple weights $w1, w2, w3$. As the result, not only hardest-negatives, e.g., $n1$, but other non-easy/non-trivial negatives, e.g., $n2$ and $n3$, are selected and used in the computations.

4 EVALUATION RESULTS

This section presents the evaluation setup and the results.

4.1 Evaluation Setup

SimpleX [24] showed that even with a simple neural-network architecture, a well-designed loss function can achieve good performance results. For comparisons, SimpleX [24], which proposes CCL loss function, is used as the main comparison-partner. Also, recently proposed BSL [46] loss function, which outperforms CCL, is used as a comparison partner.

Datasets. Two datasets, which are commonly used in recommender systems, especially by recent neural-network-based CF

models [3, 9, 14, 24, 25, 41, 44, 56] are used: (i) Yelp2018 [50]¹ and (ii) Gowalla [4]². The statistics of the datasets are summarized in Table 1. Same as the SimpleX [24], we used the datasets as is, without executing any preprocessing and/or filtering, such as filtering by popularity or cold-start.

Evaluation Metrics. Recall and NDCG are common metrics used in recommender systems. For the performance comparison, we present the Recall@20 and NDCG@20 metrics, which are used by our comparison partners, CCL [24] and BSL [46], as well.

Implementation Details. As explained previously, the main comparison partners are SimpleX [24], which proposes CCL, and BSL [46]. For the computations P100 GPU is used, with a limited access quota of 30 hours per week. Consequently, the experiments primarily focused on enhancing performance with limited computational capacity.

For the implementation of MML, the code provided by SimpleX [24] is expanded and shared online³. The experiments involving CCL utilized the code from the SimpleX [24]⁴. For experiments related to BSL, we used the code provided in the BSL [46] paper⁵. In the experiments, we used the same parameters as the SimpleX [24] paper. For both the Yelp and Gowalla datasets, we used the Adam optimizer with L_2 regularization. The learning rate for both datasets was set to $1e-4$, with an embedding dimension of 64 and 100 epochs. The batch size for the Yelp dataset was 512, with a regularizer of $1e-09$, while for Gowalla, the batch size was 256, with a regularizer of $1e-08$. We explored various numbers of negative samples, but results are presented using 100 negatives, unless otherwise specified.

The MML-specific parameters were determined by exploring the parameter space. For the Yelp dataset, the margin values were set as [0.6, 0.7, 0.8, 0.9] with corresponding weights of [0.05, 0.15, 0.2, 0.6]. The weight for positive instances, w_p , was set to 1, and for negative instances, w_n , it was set to 400. For the Gowalla dataset, the margin values were [0.7, 0.8, 0.9], with weights of [0.10, 0.15, 0.75]. The weight for positive instances remained 1, and for negative instances, it was set to 700. For the CCL experiments, we used the original code and configuration, with the margin kept at 0.9. Unlike the original setup, we did not use early-stopping, as it was shown to produce better results for our datasets. Additionally, we did not apply learning-rate reduction to align with the BSL implementation, which doesn't support this feature. In the BSL experiments, we retained the original code and configuration. The temperatures τ_1 and τ_2 set as 0.11 and 1.10 for the Yelp dataset, and 0.08 and 1.22 for the Gowalla dataset. The original code specified 1000 epochs, but for consistency with the other experiments, we set the number of epochs to 100.

4.2 Evaluation Results

In this section, we examine the performance of the proposed MML model in comparison to baseline loss functions on various architectures and parameter configurations.

Impact of model architecture and early-stopping. SimpleX [24] showed that their proposed CCL loss function combined with relatively simple neural network architectures like SimpleX and Matrix Factorization (MF) outperforms other more complex models.

In the SimpleX implementation [24], the authors utilized an early-stopping mechanism, which stops training when the performance of the model on the validation set no longer improves. Table 2 presents a performance comparison of the CCL and MML loss functions on the SimpleX and MF architectures, with and without the use of early-stopping. With early-stopping, the SimpleX architecture concluded after 33 epochs with CCL and 19 epochs with MML, while the MF architecture ended after 19 epochs for both loss functions.

The table reveals that for both the CCL and MML loss functions, and for both the SimpleX and MF architectures, omitting early-stopping leads to better performance. Among the all settings, MML consistently delivers the best results on the Yelp and Gowalla datasets. For the Yelp dataset, without early-stopping, MML outperforms CCL by 3.98% in recall and 4.14% in NDCG on SimpleX and by 4.31% in recall and 5.26% in NDCG on MF. On the Gowalla dataset, the gains with MML are 7.46% in recall and 7.05% in NDCG on SimpleX, while on MF, the improvement is 1.85% in recall and 0.63% in NDCG. We attribute the relatively lower performance gain on Gowalla dataset to the sparsity of the Gowalla dataset. In this dataset, MML can effectively learn from the available negative instances by considering all non-trivial negatives. However, due to the sparsity of the dataset, MML may struggle to learn sufficiently from the positive instances.

Impact of number of negative samples. One of the main objective of MML is to utilize better all the negative samples, while keeping batch size and number of negatives limited; hence reducing the memory requirements during training. To evaluate this, we compared the performance of recent loss functions against MML across various numbers of negative samples, illustrated in Figure 3.

The figure shows that MML outperforms CCL when there's a large number of negative samples, though it's not as effective as BSL. However, when the number of negative samples is 100 or fewer, MML consistently beats the baseline loss functions. When number of negative instances is set to 10, MML outperforms baseline CCL by 19.5% in recall and 20.13% in NDCG on Yelp dataset and by 12.99% in recall and 15.07% in NDCG on Gowalla dataset. An interesting observation from the figure is that on the Gowalla dataset, MML outperforms both CCL and BSL in terms of recall but falls behind BSL on the NDCG metric. This discrepancy can be attributed to MML's effectiveness in learning from all available non-trivial negative instances, while the sparsity of the dataset makes it challenging for MML to gain sufficient insights from positive instances. Since all compared loss functions achieve relative stability when the number of negatives is 100, we used this value throughout the experiments.

Performance comparison of MML against different loss functions. The proposed MML loss function is compared with various loss functions using the MF architecture as the base model. The Table 3 lists the comparison results of MML with other loss functions. In the table, the first group contains the traditional loss functions commonly used in recommender systems. The second

¹Yelp2018: https://huggingface.co/datasets/reczoo/Yelp18_m1

²Gowalla: https://huggingface.co/datasets/reczoo/Gowalla_m1

³MML (Proposed) code: TO-BE-SHARED

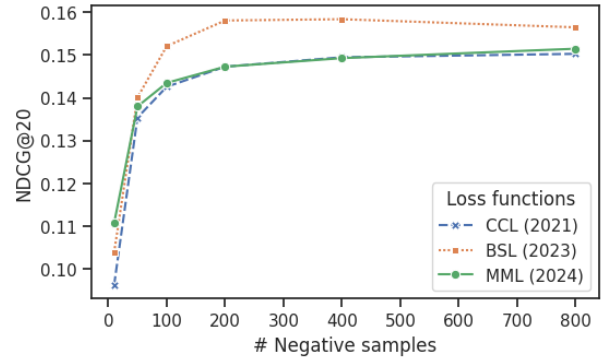
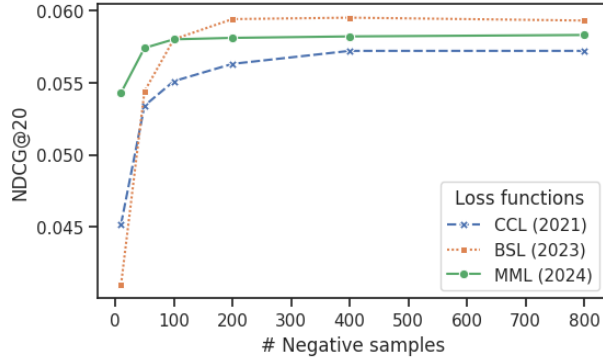
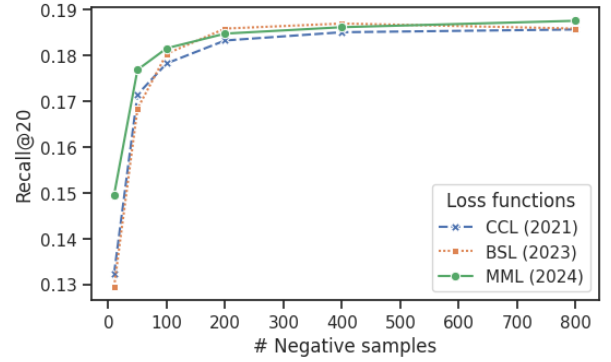
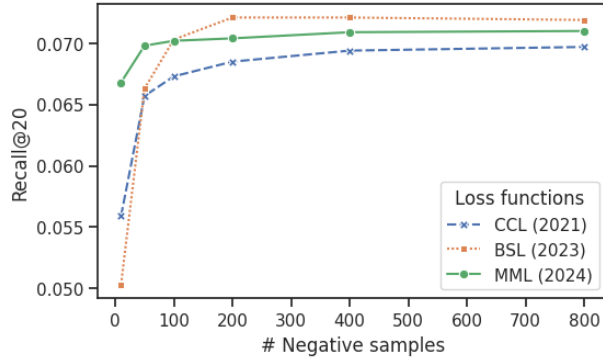
⁴SimpleX (CCL) [24] code: <https://reczoo.github.io/SimpleX>

⁵BSL [46] code: <https://github.com/junkangwu/BSL>

Table 2: Performance comparison of MML and CCL on SimpleX and MF architectures with and without early-stopping (Number of negative samples = 100)

Among the all settings, MML consistently delivers the best results on the Yelp and Gowalla datasets.

Model	Loss	Early-stop?	Yelp18		Gowalla	
			Recall@20	NDCG@20	Recall@20	NDCG@20
SimpleX	CCL (2023)	Y	0.0634	0.0517	0.1622	0.1283
	CCL (2023)	N	0.0679	0.0555	0.1663	0.1319
	MML (2024) - <i>Proposed</i>	Y	0.0662	0.0539	0.1723	0.1358
	MML (2024) - <i>Proposed</i>	N	0.0706	0.0578	0.1787	0.1412
MF	CCL (2023)	Y	0.0601	0.0490	0.1632	0.1279
	CCL (2023)	N	0.0673	0.0551	0.1783	0.1426
	MML (2024) - <i>Proposed</i>	Y	0.0674	0.0550	0.1756	0.1370
	MML (2024) - <i>Proposed</i>	N	0.0702	0.0580	0.1816	0.1435



(a) Yelp dataset

(b) Gowalla dataset

Figure 3: Performance of MF model under recent loss functions while using various number of negative-samples. Increasing number of negative-samples improves the performance for all loss functions. The proposed loss function, MML, outperforms existing baseline loss functions when the number of negative samples is 100 or fewer, suggesting it is more efficient in resource-constrained environments.

group contains the loss functions proposed recently and which are the state-of-the-art.

The table reveals that BSL is a strong baseline, outperforming MML in terms of recall on the Yelp dataset and in NDCG on the Gowalla dataset. Conversely, MML performs equally well in recall

and NDCG on the Yelp dataset and achieves the best results in recall on the Gowalla dataset. The best performing traditional loss function was MSE for the configs we used. MML outperforms this loss function by 15.27% in recall and 15.54% in NDCG on Yelp dataset and 30.55% in recall and 22.54% in NDCG on Gowalla dataset.

Table 3: Performance of MF model with different loss functions (Number of negative samples = 100)
MML performs equally well in recall and NDCG on the Yelp dataset and achieves the best results in recall on the Gowalla dataset.

Loss	Yelp18		Gowalla	
	Recall@20	NDCG@20	Recall@20	NDCG@20
BPR Loss	0.0272	0.0216	0.0708	0.0509
Pairwise Hinge Loss	0.0340	0.0269	0.0758	0.0541
Softmax Cross-Entropy	0.0309	0.0246	0.0734	0.0543
Mean Square Error	0.0609	0.0502	0.1391	0.1171
CCL (2021)	0.0673	0.0551	0.1783	0.1426
BSL (2023)	0.0703	0.0580	0.1804	0.1521
MML (2024) - <i>Proposed</i>	0.0702	0.0580	0.1816	0.1435

5 CONCLUSION

Recommender systems guide users by estimating their preferences through methods like collaborative filtering and deep learning. Although sophisticated interaction modules using complex neural networks are common, simpler models with effective loss functions can sometimes achieve better or comparable performance. Recently, there has been a shift in focus toward loss functions and negative sampling strategies. This shift has led to a greater emphasis on contrastive learning, which brings similar pairs closer while separating dissimilar ones.

In order to address the challenges of efficient contrastive learning, a new loss function called Multi-Margin Loss (MML) is proposed, which uses multiple margins to manage different levels of ‘hardness’ among negative samples and introduces weights to assign varying importance to them. The experimental results executed on two real-world datasets showed that MML performs as well as or better than other loss functions depending on the size of negative sample sets. The results demonstrated that MML achieved up to a 20% performance improvement compared to a baseline contrastive loss function when fewer number of negative samples are used.

While MML has shown significant performance improvement, especially with smaller sets of negative samples, it can be further enhanced by incorporating ideas from other loss functions that address challenges in recommender systems, such as popularity bias, diversification and robustness. In addition to recommender systems, contrastive learning has proven to be effective in other domains. Future work could explore applying MML and other loss functions from recommender systems to these other domains.

REFERENCES

- [1] Oren Barkan and Noam Koenigstein. 2016. Item2vec: neural item embedding for collaborative filtering. In *2016 IEEE 26th International Workshop on Machine Learning for Signal Processing (MLSP)*. IEEE, 1–6.
- [2] Chong Chen, Min Zhang, Yongfeng Zhang, Yiqun Liu, and Shaoping Ma. 2020. Efficient neural matrix factorization without sampling for recommendation. *ACM Transactions on Information Systems (TOIS)* 38, 2 (2020), 1–28.
- [3] Lei Chen, Le Wu, Richang Hong, Kun Zhang, and Meng Wang. 2020. Revisiting graph based collaborative filtering: A linear residual graph convolutional network approach. In *Proceedings of the AAAI conference on artificial intelligence*, Vol. 34. 27–34.
- [4] Eunjoon Cho, Seth A Myers, and Jure Leskovec. 2011. Friendship and mobility: user movement in location-based social networks. In *Proceedings of the 17th ACM SIGKDD international conference on Knowledge discovery and data mining*. 1082–1090.
- [5] Sumit Chopra, Raia Hadsell, and Yann LeCun. 2005. Learning a similarity metric discriminatively, with application to face verification. In *2005 IEEE computer society conference on computer vision and pattern recognition (CVPR'05)*, Vol. 1. IEEE, 539–546.
- [6] Paul Covington, Jay Adams, and Emre Sargin. 2016. Deep neural networks for youtube recommendations. In *Proceedings of the 10th ACM conference on recommender systems*. 191–198.
- [7] Jingtao Ding, Yuhao Quan, Xiangnan He, Yong Li, and Depeng Jin. 2019. Reinforced Negative Sampling for Recommendation with Exposure Data. In *IJCAI Macao*, 2230–2236.
- [8] Wenqi Fan, Zihuai Zhao, Jiatong Li, Yunqing Liu, Xiaowei Mei, Yiqi Wang, Jiliang Tang, and Qing Li. 2023. Recommender systems in the era of large language models (llms). *arXiv preprint arXiv:2307.02046* (2023).
- [9] Ziwei Fan, Ke Xu, Zhang Dong, Hao Peng, Jiawei Zhang, and Philip S Yu. 2023. Graph collaborative signals denoising and augmentation for recommendation. In *Proceedings of the 46th International ACM SIGIR Conference on Research and Development in Information Retrieval*. 2037–2041.
- [10] Zhaolin Gao, Zhaoyue Cheng, Felipe Pérez, Jianing Sun, and Maksims Volkovs. 2022. MCL: Mixed-centric loss for collaborative filtering. In *Proceedings of the ACM Web Conference 2022*. 2339–2347.
- [11] Michael Gutmann and Aapo Hyvärinen. 2010. Noise-contrastive estimation: A new estimation principle for unnormalized statistical models. In *Proceedings of the thirteenth international conference on artificial intelligence and statistics*. JMLR Workshop and Conference Proceedings, 297–304.
- [12] Jing He, Xin Li, Lejian Liao, Dandan Song, and William K. Cheung. 2016. Inferring a Personalized Next Point-of-Interest Recommendation Model with Latent Behavior Patterns. In *Proceedings of the Thirtieth AAAI Conference on Artificial Intelligence*, February 12–17, 2016, Phoenix, Arizona, USA. 137–143.
- [13] Wei He, Guohao Sun, Jinhu Lu, and Xiu Susie Fang. 2023. Candidate-aware Graph Contrastive Learning for Recommendation. In *Proceedings of the 46th International ACM SIGIR Conference on Research and Development in Information Retrieval*. 1670–1679.
- [14] Xiangnan He, Kuan Deng, Xiang Wang, Yan Li, Yongdong Zhang, and Meng Wang. 2020. Lightgcn: Simplifying and powering graph convolution network for recommendation. In *Proceedings of the 43rd International ACM SIGIR conference on research and development in Information Retrieval*. 639–648.
- [15] Xiangnan He, Lizi Liao, Hanwang Zhang, Liqiang Nie, Xia Hu, and Tat-Seng Chua. 2017. Neural collaborative filtering. In *Proceedings of the 26th international conference on world wide web*. 173–182.
- [16] Cheng-Kang Hsieh, Longqi Yang, Yin Cui, Tsung-Yi Lin, Serge Belongie, and Deborah Estrin. 2017. Collaborative metric learning. In *Proceedings of the 26th international conference on world wide web*. 193–201.
- [17] Binbin Jin, Defu Lian, Zheng Liu, Qi Liu, Jianhui Ma, Xing Xie, and Enhong Chen. 2020. Sampling-decomposable generative adversarial recommender. *Advances in Neural Information Processing Systems* 33 (2020), 22629–22639.
- [18] Jae-won Lee, Seongmin Park, Mincheol Yoon, and Jongwuk Lee. 2023. uCTRL: Unbiased Contrastive Representation Learning via Alignment and Uniformity for Collaborative Filtering. In *Proceedings of the 46th International ACM SIGIR Conference on Research and Development in Information Retrieval*. 2456–2460.
- [19] Dong Li, Ruoming Jin, and Bin Ren. 2023. Revisiting Recommendation Loss Functions through Contrastive Learning (Technical Report). *arXiv preprint arXiv:2312.08520* (2023).
- [20] Mingming Li, Shuai Zhang, Fuqing Zhu, Wanhui Qian, Liangjun Zang, Jizhong Han, and Songlin Hu. 2020. Symmetric metric learning with adaptive margin for recommendation. In *Proceedings of the AAAI conference on artificial intelligence*.

- Vol. 34. 4634–4641.
- [21] Xutao Li, Gao Cong, Xiao-Li Li, Tuan-Anh Nguyen Pham, and Shonali Krishnaswamy. 2015. Rank-geofin: A ranking based geographical factorization method for point of interest recommendation. In *Proceedings of the 38th International ACM SIGIR Conference on Research and Development in Information Retrieval*. ACM, 433–442.
 - [22] Defu Lian, Qi Liu, and Enhong Chen. 2020. Personalized ranking with importance sampling. In *Proceedings of The Web Conference 2020*. 1093–1103.
 - [23] Dawen Liang, Rahul G Krishnan, Matthew D Hoffman, and Tony Jebara. 2018. Variational autoencoders for collaborative filtering. In *Proceedings of the 2018 world wide web conference*. 689–698.
 - [24] Kelong Mao, Jieming Zhu, Jinpeng Wang, Quanyu Dai, Zhenhua Dong, Xi Xiao, and Xiuqiang He. 2021. SimpleX: A simple and strong baseline for collaborative filtering. In *Proceedings of the 30th ACM International Conference on Information & Knowledge Management*. 1243–1252.
 - [25] Kelong Mao, Jieming Zhu, Xi Xiao, Biao Lu, Zhaowei Wang, and Xiuqiang He. 2021. UltraGCN: ultra simplification of graph convolutional networks for recommendation. In *Proceedings of the 30th ACM international conference on information & knowledge management*. 1253–1262.
 - [26] Paolo Massa and Paolo Avesani. 2007. Trust-aware recommender systems. In *Proceedings of the 2007 ACM Conference on Recommender Systems, RecSys 2007, Minneapolis, MN, USA, October 19-20, 2007*. 17–24.
 - [27] Cataldo Musto, Tiziano Franza, Giovanni Semeraro, Marco de Gemmis, and Pasquale Lops. 2018. Deep Content-based Recommender Systems Exploiting Recurrent Neural Networks and Linked Open Data. In *Adjunct Publication of the 26th Conference on User Modeling, Adaptation and Personalization*. ACM, 239–244.
 - [28] Aaron van den Oord, Yazhe Li, and Oriol Vinyals. 2018. Representation learning with contrastive predictive coding. *arXiv preprint arXiv:1807.03748* (2018).
 - [29] Makbule Gulcin Ozsoy. 2016. From word embeddings to item recommendation. *arXiv preprint arXiv:1601.01356* (2016).
 - [30] Makbule Gulcin Ozsoy, Diarmuid O'Reilly-Morgan, Panagiotis Symeonidis, Elias Z Tragos, Neil Hurley, Barry Smyth, and Aonghus Lawlor. 2020. MP4Rec: Explainable and accurate top-n recommendations in heterogeneous information networks. *IEEE Access* 8 (2020), 181835–181847.
 - [31] Rong Pan, Yunhong Zhou, Bin Cao, Nathan N Liu, Rajan Lukose, Martin Scholz, and Qiang Yang. 2008. One-class collaborative filtering. In *2008 Eighth IEEE international conference on data mining*. IEEE, 502–511.
 - [32] Seongmin Park, Mincheol Yoon, Jae-woong Lee, Hogun Park, and Jongwuk Lee. 2023. Toward a Better Understanding of Loss Functions for Collaborative Filtering. In *Proceedings of the 32nd ACM International Conference on Information and Knowledge Management*. 2034–2043.
 - [33] Steffen Rendle and Christoph Freudenthaler. 2014. Improving pairwise learning for item recommendation from implicit feedback. In *Proceedings of the 7th ACM international conference on Web search and data mining*. 273–282.
 - [34] Steffen Rendle, Christoph Freudenthaler, Zeno Gantner, and Lars Schmidt-Thieme. 2009. BPR: Bayesian personalized ranking from implicit feedback. In *Proceedings of the twenty-fifth conference on uncertainty in artificial intelligence*. AUAI Press, 452–461.
 - [35] Florian Schroff, Dmitry Kalenichenko, and James Philbin. 2015. Facenet: A unified embedding for face recognition and clustering. In *Proceedings of the IEEE conference on computer vision and pattern recognition*. 815–823.
 - [36] Bichen Shi, Elias Z Tragos, Makbule Gulcin Ozsoy, Ruihai Dong, Neil Hurley, Barry Smyth, and Aonghus Lawlor. 2021. Dares: an asynchronous distributed recommender system using deep reinforcement learning. *IEEE access* 9 (2021), 83340–83354.
 - [37] Fei Sun, Jun Liu, Jian Wu, Changhua Pei, Xiao Lin, Wenwu Ou, and Peng Jiang. 2019. BERT4Rec: Sequential recommendation with bidirectional encoder representations from transformer. In *Proceedings of the 28th ACM international conference on information and knowledge management*. 1441–1450.
 - [38] Peijie Sun, Le Wu, Kun Zhang, Xiangzhi Chen, and Meng Wang. 2023. Neighborhood-Enhanced Supervised Contrastive Learning for Collaborative Filtering. *IEEE Transactions on Knowledge and Data Engineering* (2023).
 - [39] Mozghan Tavakoli and Kevin C. Almeroth. 2012. Social computing: an intersection of recommender systems, trust/reputation systems, and social networks. *IEEE Network* 26, 4 (2012), 53–58.
 - [40] Flavian Vasile, Elena Smirnova, and Alexis Conneau. 2016. Meta-prod2vec: Product embeddings using side-information for recommendation. In *Proceedings of the 10th ACM conference on recommender systems*. 225–232.
 - [41] Bohao Wang, Jiawei Chen, Changdong Li, Sheng Zhou, Qihao Shi, Yang Gao, Yan Feng, Chun Chen, and Can Wang. 2024. Distributionally Robust Graph-based Recommendation System. *arXiv preprint arXiv:2402.12994* (2024).
 - [42] Chenyang Wang, Yuanqing Yu, Weizhi Ma, Min Zhang, Chong Chen, Yiqun Liu, and Shaoping Ma. 2022. Towards representation alignment and uniformity in collaborative filtering. In *Proceedings of the 28th ACM SIGKDD conference on knowledge discovery and data mining*. 1816–1825.
 - [43] Feng Wang and Huaping Liu. 2021. Understanding the behaviour of contrastive loss. In *Proceedings of the IEEE/CVF conference on computer vision and pattern recognition*. 2495–2504.
 - [44] Xiang Wang, Xiangnan He, Meng Wang, Fuli Feng, and Tat-Seng Chua. 2019. Neural graph collaborative filtering. In *Proceedings of the 42nd international ACM SIGIR conference on Research and development in Information Retrieval*. 165–174.
 - [45] Lilian Weng. 2021. Contrastive Representation Learning. *lilianweng.github.io* (May 2021). <https://lilianweng.github.io/posts/2021-05-31-contrastive/>
 - [46] Junkang Wu, Jiawei Chen, Jiancan Wu, Wentao Shi, Jizhi Zhang, and Xiang Wang. 2023. BSL: Understanding and Improving Softmax Loss for Recommendation. *arXiv preprint arXiv:2312.12882* (2023).
 - [47] Jiancan Wu, Xiang Wang, Xingyu Gao, Jiawei Chen, Hongcheng Fu, Tianyu Qiu, and Xiangnan He. 2022. On the effectiveness of sampled softmax loss for item recommendation. *ACM Transactions on Information Systems* (2022).
 - [48] Zhen Yang, Ming Ding, Tinglin Huang, Yukuo Cen, Junshuai Song, Bin Xu, Yuxiao Dong, and Jie Tang. 2024. Does Negative Sampling Matter? A Review with Insights into its Theory and Applications. *IEEE Transactions on Pattern Analysis and Machine Intelligence* (2024).
 - [49] Mao Ye, Peifeng Yin, and Wang-Chien Lee. 2010. Location Recommendation for Location-based Social Networks. In *Proceedings of the 18th SIGSPATIAL International Conference on Advances in Geographic Information Systems* (San Jose, California) (GIS '10). ACM, New York, NY, USA, 458–461.
 - [50] Yelp. 2018. Yelp2018 Dataset. (2018). <https://www.yelp.com/dataset>.
 - [51] Hsiang-Fu Yu, Mikhail Bilenko, and Chih-Jen Lin. 2017. Selection of negative samples for one-class matrix factorization. In *Proceedings of the 2017 SIAM International Conference on Data Mining*. SIAM, 363–371.
 - [52] An Zhang, Wenchang Ma, Xiang Wang, and Tat-Seng Chua. 2022. Incorporating bias-aware margins into contrastive loss for collaborative filtering. *Advances in Neural Information Processing Systems* 35 (2022), 7866–7878.
 - [53] An Zhang, Leheng Sheng, Zhibo Cai, Xiang Wang, and Tat-Seng Chua. 2024. Empowering Collaborative Filtering with Principled Adversarial Contrastive Loss. *Advances in Neural Information Processing Systems* 36 (2024).
 - [54] Weinan Zhang, Tianqi Chen, Jun Wang, and Yong Yu. 2013. Optimizing top-n collaborative filtering via dynamic negative item sampling. In *Proceedings of the 36th international ACM SIGIR conference on Research and development in information retrieval*. 785–788.
 - [55] Guanjie Zheng, Fuzheng Zhang, Zihan Zheng, Yang Xiang, Nicholas Jing Yuan, Xing Xie, and Zhenhui Li. 2018. DRN: A deep reinforcement learning framework for news recommendation. In *Proceedings of the 2018 world wide web conference*. 167–176.
 - [56] Huachi Zhou, Hao Chen, Junnan Dong, Daochen Zha, Chuang Zhou, and Xiao Huang. 2023. Adaptive popularity debiasing aggregator for graph collaborative filtering. In *Proceedings of the 46th International ACM SIGIR Conference on Research and Development in Information Retrieval*. 7–17.
 - [57] Jianhuan Zhuo, Qiannan Zhu, Yinliang Yue, and Yuhong Zhao. 2022. Learning explicit user interest boundary for recommendation. In *Proceedings of the ACM Web Conference 2022*. 193–202.